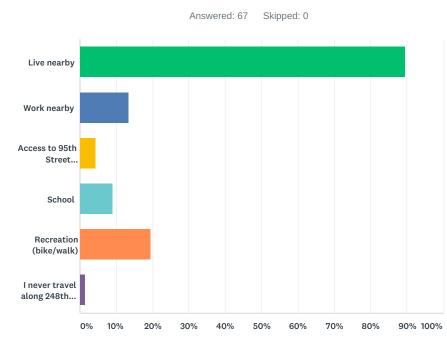
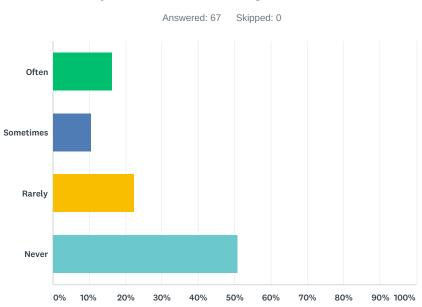
Q1 Why do you use 248th Avenue? (Please check all that apply.)



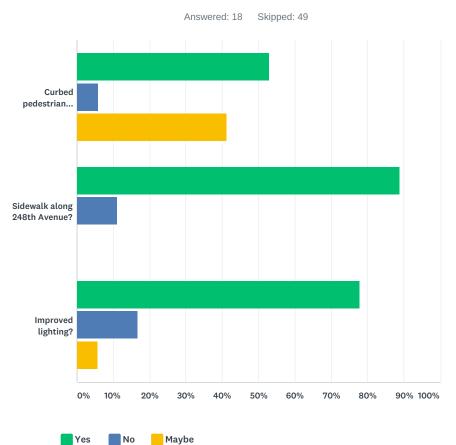
ANSWER CHOICES	RESPONSES	
Live nearby	89.55%	60
Work nearby	13.43%	9
Access to 95th Street Park-n-Ride	4.48%	3
School	8.96%	6
Recreation (bike/walk)	19.40%	13
I never travel along 248th Avenue.	1.49%	1
Total Respondents: 67		



Q2 Do you ever walk along 248th Avenue?

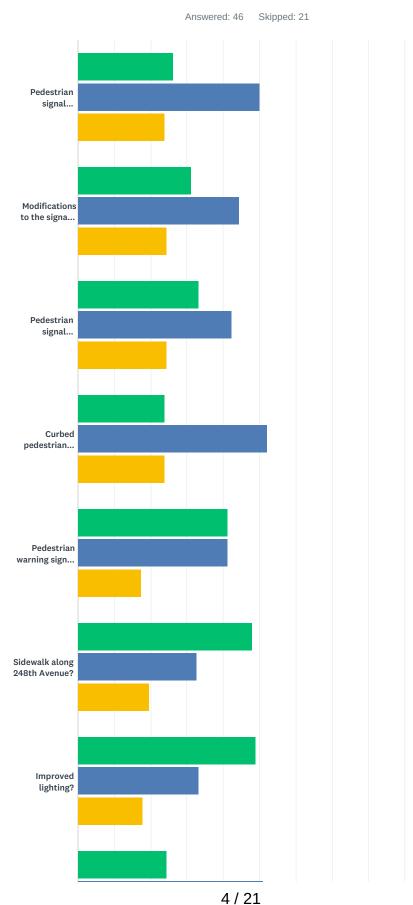
ANSWER CHOICES	RESPONSES	
Often	16.42%	11
Sometimes	10.45%	7
Rarely	22.39%	15
Never	50.75%	34
TOTAL		67

Q3 If you sometimes or often walk along 248th Avenue, would any of the following improvements increase your sense of safety?

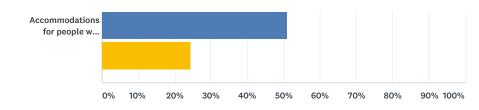


	YES	NO	MAYBE	TOTAL	WEIGHTED AVERAGE
Curbed pedestrian refuge islands in the middle of the roadway so you can cross in two phases?	52.94% 9	5.88% 1	41.18% 7	17	1.88
Sidewalk along 248th Avenue?	88.89% 16	11.11% 2	0.00% 0	18	1.11
Improved lighting?	77.78% 14	16.67% 3	5.56% 1	18	1.28

Q4 If you rarely or never walk along 248th Avenue, would you walk more if the following improvements were made for pedestrians?

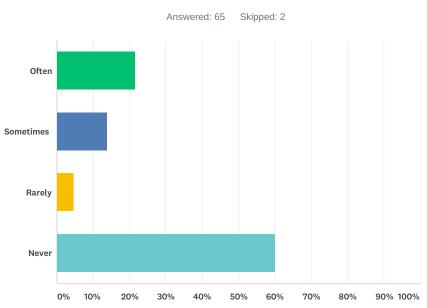


248th Avenue Improvement Project Survey





	YES	NO	MAYBE	TOTAL
Pedestrian signal improvements at the 103rd Street intersection?	26.09%	50.00%	23.91%	
	12	23	11	46
Modifications to the signals at the 95th Street intersection?	31.11%	44.44%	24.44%	
	14	20	11	45
Pedestrian signal improvements at 95th Street intersection?	33.33%	42.22%	24.44%	
	15	19	11	45
Curbed pedestrian refuge islands in the middle of the roadway so you can cross in two phases?	23.91%	52.17%	23.91%	
	11	24	11	46
Pedestrian warning signage for drivers?	41.30%	41.30%	17.39%	
	19	19	8	46
Sidewalk along 248th Avenue?	47.83%	32.61%	19.57%	
	22	15	9	46
Improved lighting?	48.89%	33.33%	17.78%	
	22	15	8	45
Accommodations for people with disabilities?	24.44%	51.11%	24.44%	
	11	23	11	45

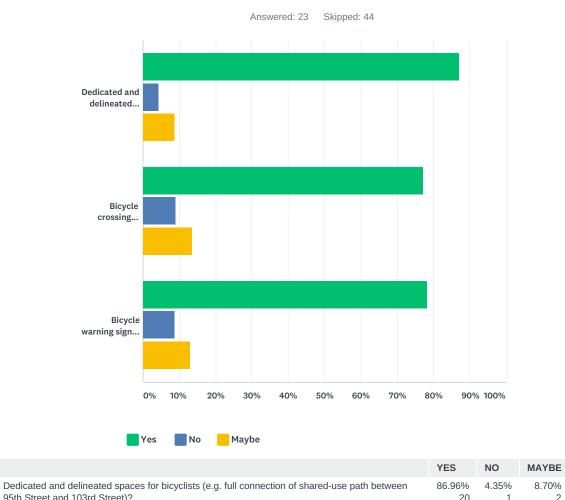


Q5 Do you ever bike along 248th Avenue?

ANSWER CHOICES	RESPONSES	
Often	21.54%	14
Sometimes	13.85%	9
Rarely	4.62%	3
Never	60.00%	39
TOTAL		65

TOTAL

Q6 If you sometimes or often bike along 248th Avenue, would any of the following improvements increase your sense of safety?



95th Street and 103rd Street)?	20	1	2	23
Bicycle crossing improvements?	77.27%	9.09%	13.64%	
	17	2	3	22
Bicycle warning signage for drivers?	78.26%	8.70%	13.04%	
	18	2	3	23

TOTAL

30.00%

30.00%

12

12

52.50%

55.00%

21

22

17.50%

15.00%

7

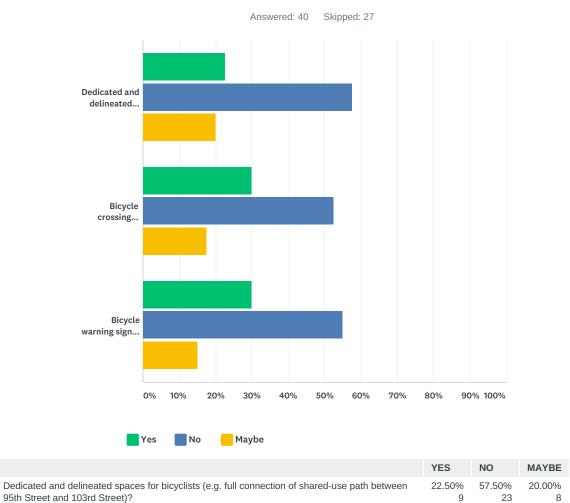
6

40

40

40

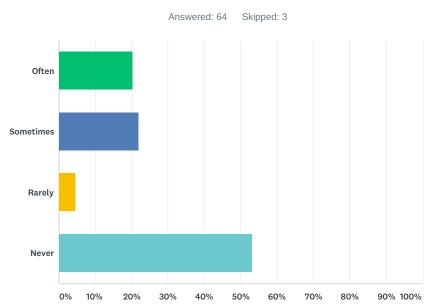
Q7 If you rarely or never bike along 248th Avenue, would you bike more if the following improvements were made?



Bicycle warning signage for drivers?

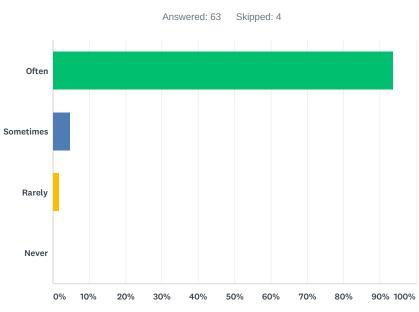
Bicycle crossing improvements?

Q8 Do you ever bike along the Tall Grass Greenway Trail?



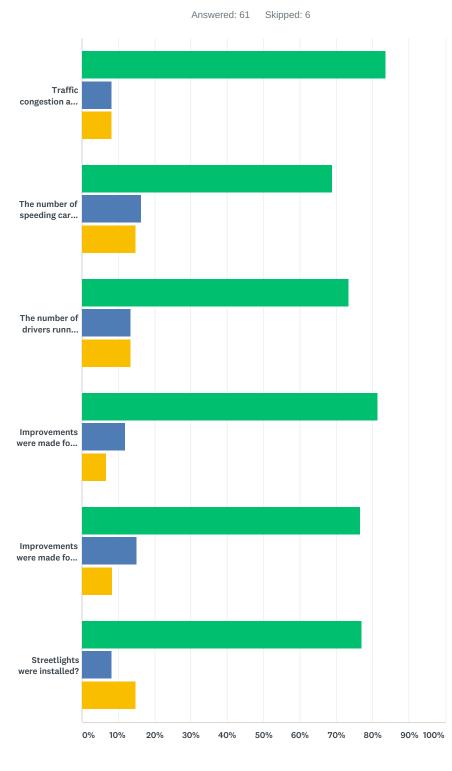
ANSWER CHOICES	RESPONSES	
Often	20.31%	13
Sometimes	21.88%	14
Rarely	4.69%	3
Never	53.13%	34
TOTAL		64

Q9 Do you ever drive along 248th Avenue?



ANSWER CHOICES	RESPONSES	
Often	93.65%	59
Sometimes	4.76%	3
Rarely	1.59%	1
Never	0.00%	0
TOTAL		63

Q10 If you sometimes or often drive along 248th Avenue, would any of the following improvements increase your sense of safety?



Yes 📕 No 🗧 Maybe

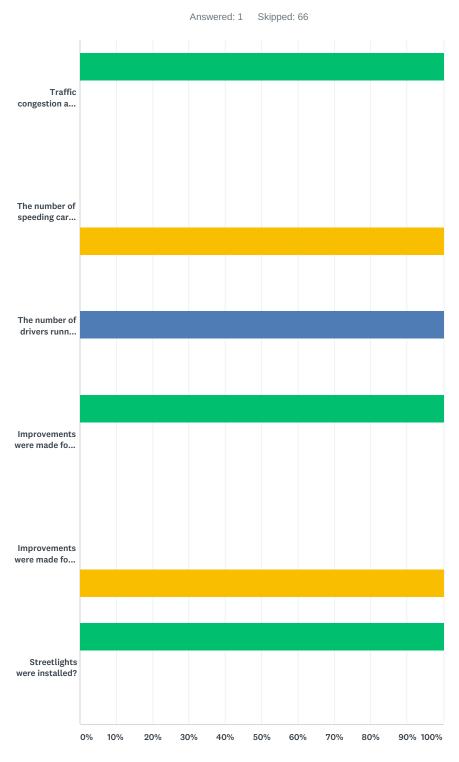
	YES	NO	MAYBE	TOTAL
Traffic congestion and wait time was reduced?	83.61% 51	8.20% 5	8.20% 5	61
The number of speeding cars was reduced?	68.85% 42	16.39% 10	14.75% 9	61

248th Avenue Improvement Project Survey

SurveyMonkey

73.33%	13.33%	13.33%	
44	8	8	60
81.36%	11.86%	6.78%	
48	7	4	59
76.67%	15.00%	8.33%	
46	9	5	60
77.05%	8.20%	14.75%	
47	5	9	61
	44 81.36% 48 76.67% 46 77.05%	44 8 81.36% 11.86% 48 7 76.67% 15.00% 46 9 77.05% 8.20%	44 8 8 81.36% 11.86% 6.78% 48 7 4 76.67% 15.00% 8.33% 46 9 5 77.05% 8.20% 14.75%

Q11 If you rarely or never drive along 248th Avenue, would you drive more if the following conditions changed?



Yes 📕 No 🗧 Maybe

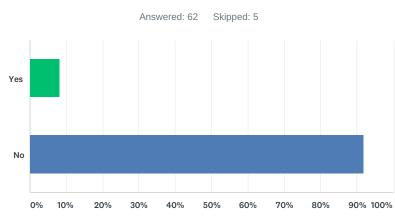
	YES	NO	MAYBE	TOTAL	WEIGHTED AVERAGE
Traffic congestion and wait time was reduced?	100.00% 1	0.00% 0	0.00% 0	1	1.00
The number of speeding cars was reduced?	0.00% 0	0.00% 0	100.00% 1	1	3.00

248th Avenue Improvement Project Survey

SurveyMonkey

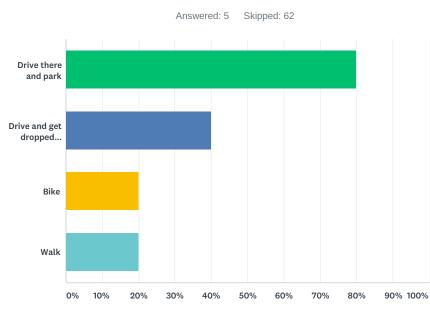
The number of drivers running red lights was reduced?	0.00%	100.00%	0.00%		
	0	1	0	1	2.00
Improvements were made for pedestrian safety?	100.00%	0.00%	0.00%		
	1	0	0	1	1.00
Improvements were made for bicycle safety?	0.00%	0.00%	100.00%		
	0	0	1	1	3.00
Streetlights were installed?	100.00%	0.00%	0.00%		
	1	0	0	1	1.00

Q12 Do you ever use the 95th Street PACE Park-n-Ride?



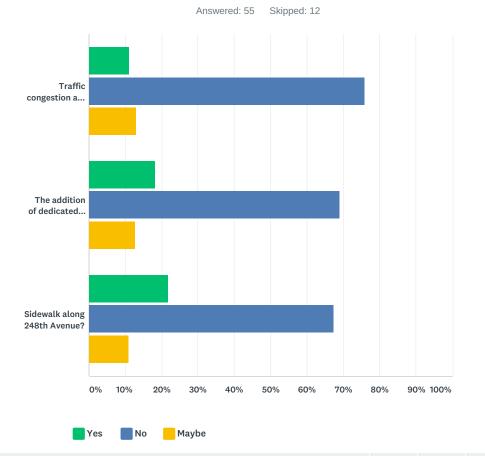
ANSWER CHOICES	RESPONSES	
Yes	8.06%	5
No	91.94%	57
TOTAL		62

Q13 If you answered yes, how do you get to/from the Park-n-Ride?



ANSWER CHOICES	RESPONSES	
Drive there and park	80.00%	4
Drive and get dropped off/picked up	40.00%	2
Bike	20.00%	1
Walk	20.00%	1
Total Respondents: 5		

Q14 If you answered no, would you begin to use the Park-n-Ride if any of the following improvements to 248th Avenue were made?



	YES	NO	MAYBE	TOTAL
Traffic congestion and wait time was reduced?	11.11% 6	75.93% 41	12.96% 7	54
The addition of dedicated and delineated spaces for bicyclists (e.g. full connection of shared-use path between 95th Street and 103rd Street)?	18.18% 10	69.09% 38	12.73% 7	55
Sidewalk along 248th Avenue?	21.82% 12	67.27% 37	10.91% 6	55

Q15 In your view, what are the biggest safety challenges along this stretch of 248th Avenue?

Answered: 54 Skipped: 13

Q16 Do you have any ideas for improvements that you would like to see along 248th Avenue?

Answered: 32 Skipped: 35

Q17 Additional comments?

Answered: 8 Skipped: 59

Q18 Please provide your address and ZIP code, or the intersection nearest to your home (if you are a Naperville resident) or job (if you work in Naperville).

Answered: 55 Skipped: 12